

Online Safety

Education for a Connected World – 2020 edition

A framework to equip children and young people for digital life



UK Council for Internet Safety

"The more that you read, the more things you will know. The more that you learn, the more places you'll go."

Contents

- Statement of Intent
- <u>Unit Overview</u>
- Progression of Knowledge and Skills
 - Self-Image and Identity
 - o Online Relationships
 - Online Reputation
 - Online Bullying
 - Managing Online Information
 - o Health, Wellbeing and Lifestyle
 - Privacy and Security
 - Copyright and Ownership



Inspiring a love of learning through the bonds of **family**, **faith** and **friendship**.

Online Safety Statement of Intent

At Folksworth, we understand that children need to be equipped with the knowledge, skills and understanding to live and thrive in an increasingly online world. We embrace the use of digital technology in our school for a range of purposes and use the resources available online to enhance our teaching across the curriculum and expand pupils' horizons. We model openness to technology and encourage our pupils to develop their skills in using it.

However, the safety of our pupils is paramount and we have planned our online safety and computing schemes of work to ensure that children develop a thorough understanding of what online resources are available to them and how to use them safely. We want our children to be confident in using appropriate online resources for their current and future needs but also highly resilient and aware of the risks involved and how to approach these. Children are taught to think critically about how they behave online and the potential impact of an online presence. They are encouraged to analyse risk and make decisions to keep themselves and others safe, and where to seek help if necessary.

Through our online safety teaching we aim to educate our pupils about the benefits and risks to being online so that they can use it effectively in their future lives.

Online Safety Unit Overview

YEAR A	Autumn 1	Autumn 2	Spring 1	Spring 2	Summer 1	Summer 2
Years 1 & 2	Paddington at the Tower Michael Bond	Toby and the Great Fire of London Margaret Nash & Jane Cope	The Jolly Postman Janet & Allan Ahlberg	The Magic Faraway Tree Enid Blyton	The Lighthouse Keepers' Lunch Ronda & David Armitage	George's Marvellous Medicine Roald Dahl
	Self-Image and Identity		Online Relationships	Online Reputation		Managing Online Information
Years 3 & 4	Charlie and The Chocolate Factory Roald Dahl Self-Image and	Demon Dentist David Walliams	Beowulf Rob Lloyd Jones and Victor Tavares Online Relationships	The Saga of Erik The Viking Terry Jones Online	Poems to Perform Julia Donaldson	The Time Travelling Cat and the Egyptian Goddess Julia Jarman Managing Online
Years 5 & 6	Identity Cosmic Frank Cottrell Boyce	The Nowhere Emporium Ross MacKenzie	Rain Pla David Wisni	•	Goodnight Mr Tom Michelle Magorian	Information Macbeth (A Shakespeare Story) Andrew Matthews and Tony Ross
	Self-Image and Identity		Online Relationships	Online Reputation		Managing Online Information

YEAR B	Autumn 1	Autumn 2	Spring 1	Spring 2	Summer 1	Summer 2
Years 1 & 2	Dogger Shirley Hughes	The Owl Who was Afraid of the Dark Jill Tomlinson	The Tiger who came to tea Judith Kerr	Handa's Surprise Eileen Browne	The Day the Crayons Quit Drew Daywalt & Oliver Jeffers	The Owl and the Pussycat Edward Lear
	Online Bullying		Privacy and Security		Copyright and Ownership	Health, Wellbeing and Lifestyle
Years 3 & 4	Stig of the Dump Clive King	The Firework Makers Daughter Philip Pullman	The Iron Man Ted Hughes	Run Wild Gill Lewis	Avoid Being a Roman Soldier David Stewart	The Thieves of Ostia Caroline Lawrence
	Online Bullying		Privacy and Security		Copyright and Ownership	Health, Wellbeing and Lifestyle
Years 5 & 6	Tudor Tales: The Thief, the Fool and the Big Fat King Terry Deary	The Spy Master: First Blood Jan Burchett & Sara Vogler	The Storm Keeper's Island Catherine Doyle	The Highwayman <i>Alfred Noyes</i>	Beasts of Olympus: Beastkeeper Lucy Coats & David Roberts	Percy Jackson and the Lightning Thief Rick Riordan
	Online Bullying		Privacy and Security		Copyright and Ownership	Health, Wellbeing and Lifestyle

Online Safety Progression of Knowledge and Skills

We use <u>UKCCIS Education for a Connected World</u> as a basis for our Online Safety Curriculum and follow the recommended progression statements within this document.

Self-Image and Identity EYFS and KS1

I can recognise, online or offline, that anyone can say 'no' / 'please stop' / 'I'll tell' / 'I'll ask' to somebody who makes them feel sad, uncomfortable, embarrassed or upset.

I can recognise that there may be people online who could make someone feel sad, embarrassed or upset.

If something happens that makes me feel sad, worried, uncomfortable or frightened I can give examples of when and how to speak to an adult I can trust and how they can help. I can explain how other people may look and act differently online and offline.

I can give examples of issues online that might make someone feel sad, worried, uncomfortable or frightened; I can give examples of how they might aet help.

Self-Image and Identity KS2

I can explain what is meant by the term 'identity'.	I can explain how my online identity can be different to my offline identity.	I can explain how identity online can be copied, modified or altered.	I can identify and critically evaluate online content relating to gender, race, religion, disability, culture and
I can explain how people can represent themselves in different ways online.	I can describe positive ways for someone to interact with others online and understand how this	I can demonstrate how to make responsible choices about having an online identity, depending on context.	other groups, and explain why it is important to challenge and reject inappropriate representations online.
I can explain ways in which someone might change their identity depending on what they are doing online (e.g. gaming; using an avatar ; social media) and why.	will positively impact on how others perceive them. I can explain that others online can pretend to be someone else, including my friends, and can suggest reasons		I can describe issues online that could make anyone feel sad, worried, uncomfortable or frightened. I know and can give examples of how to get help, both on and offline.
	why they might do this.		I can explain the importance of asking until I get the help needed.

Online Relationships EYFS and KS1

I can recognise some ways in which the internet can be used to communicate.

I can give examples of how I (might) use technology to communicate with people I know.

I can give examples of when I should ask permission to do something online and explain why this is important.

I can use the internet with adult support to communicate with people I know (e.g. video call apps or services).

I can explain why it is important to be considerate and kind to people online and to respect their choices.

I can explain why things one person finds funny or sad online may not always be seen in the same way by others. I can give examples of how someone might use technology to communicate with others they don't also know offline and explain why this might be risky. (e.g. email, online gaming, a pen-pal in another school / country).

I can explain who I should ask before sharing things about myself or others online.

I can describe different ways to ask for, give, or deny my permission online and can identify who can help me if I am not sure.

I can explain why I have a right to say 'no' or 'I will have to ask someone'. I can explain who can help me if I feel under pressure to agree to something I am unsure about or don't want to do.

I can identify who can help me if something happens online without my consent.

I can explain how it may make others feel if I do not ask their permission or ignore their answers before sharing something about them online.

I can explain why I should always ask a trusted adult before clicking 'yes', 'agree' or 'accept' online.

Online Relationships KS2

I can describe ways people who have similar likes and interests can get together online.

I can explain what it means to 'know someone' online and why this might be different from knowing someone offline.

I can explain what is meant by 'trusting someone online', why this is different from 'liking someone online', and why it is important to be careful about who to trust online including what information and content they are trusted with.

I can explain why someone may change their mind about trusting anyone with something if they feel nervous, uncomfortable or worried.

I can explain how someone's feelings can be hurt by what is said or written online.

I can explain the importance of giving and gaining permission before sharing things online; how the principles of sharing online is the same as sharing offline e.g. sharing images and videos. I can describe strategies for safe and fun experiences in a range of online social environments (e.g. livestreaming, gaming platforms).

I can give examples of how to be respectful to others online and describe how to recognise healthy and unhealthy online behaviours.

I can explain how content shared online may feel unimportant to one person but may be important to other people's thoughts feelings and beliefs. I can give examples of technologyspecific forms of communication (e.g. **emojis, memes and GIFs**).

I can explain that there are some people I communicate with online who may want to do me or my friends harm. I can recognise that this is not my / our fault.

I can describe some of the ways people may be involved in online communities and describe how they might collaborate constructively with others and make positive contributions. (e.g. gaming communities or social media groups).

I can explain how someone can get help if they are having problems and identify when to tell a trusted adult.

I can demonstrate how to support others (including those who are having difficulties) online. I can explain how sharing something online may have an impact either positively or negatively.

I can describe how to be kind and show respect for others online including the importance of respecting boundaries regarding what is shared about them online and how to support them if others do not.

I can describe how things shared privately online can have unintended consequences for others. e.g. screen-grabs.

I can explain that taking or sharing inappropriate images of someone (e.g. embarrassing images), even if they say it is okay, may have an impact for the sharer and others; and who can help if someone is worried about this.

Online Reputation EYFS and KS1

I can identify ways that I can put information on the internet.	I can recognise that information can stay online and could be copied.	I can explain how information put online about someone can last for a long time.
	I can describe what information I should not put online without asking a trusted adult first.	I can describe how anyone's online information could be seen by others.
		I know who to talk to if something has been put online without consent or if it is incorrect.

Online Reputation KS2

I can explain how to search for information about others online.	I can describe how to find out information about others by searching online.	I can search for information about an individual online and summarise the information found.	I can explain the ways in which anyone can develop a positive online reputation.
I can give examples of what anyone may or may not be willing to share about themselves online. I can explain the need to be careful before sharing anything personal.	I can explain ways that some of the information about anyone online could have been created, copied or shared by others.	I can describe ways that information about anyone online can be used by others to make judgments about an individual and why these may	I can explain strategies anyone can use to protect their 'digital personality' and online reputation, including degrees of anonymity.
I can explain who someone can ask if they are unsure about putting something online.		be incorrect.	

Online Bullying EYFS and KS1

I can describe ways that some people can be unkind online.	I can describe how to behave online in ways that do not upset others and can give examples.	I can explain what bullying is, how people may bully others and how bullying can make someone feel.
I can offer examples of how this can make others feel.		I can explain why anyone who experiences bullying is not to blame.
		I can talk about how anyone experiencing bullying can get help.

Online Bullying KS2

I can describe appropriate ways to behave towards other people online and why this is important.

I can give examples of how bullying behaviour could appear online and how someone can get support. I can recognise when someone is upset, hurt or angry online.

I can describe ways people can be bullied through a range of media (e.g. image, video, text, **chat**).

I can explain why people need to think carefully about how content they post might affect others, their feelings and how it may affect how others feel about them (their reputation). I can recognise online bullying can be different to bullying in the physical world and can describe some of those differences.

I can describe how what one person perceives as playful joking and teasing (including 'banter') might be experienced by others as bullying.

I can explain how anyone can get help if they are being bullied online and identify when to tell a trusted adult.

I can identify a range of ways to report concerns and access support both in school and at home about online bullying.

I can explain how to block abusive users.

I can describe the **helpline services** which can help people experiencing bullying, and how to access them (e.g. Childline or The Mix).

I can describe how to capture bullying content as evidence (e.g screen-grab, URL, profile) to share with others who can help me.

I can explain how someone would report online bullying in different contexts.

Managing Online Information EYFS and KS1

I can talk about how to use the internet as a way of finding information online.

I can identify devices I could use to access information on the internet.

I can give simple examples of how to find information using digital technologies, e.g. search engines, voice activated searching).

I know / understand that we can encounter a range of things online including things we like and don't like as well as things which are real or make believe / a joke.

I know how to get help from a **trusted adult** if we see content that makes us feel sad, uncomfortable worried or frightened. I can use simple keywords in search engines.

I can demonstrate how to navigate a simple webpage to get to information I need (e.g. home, forward, back buttons; links, tabs and sections).

I can explain what **voice activated searching** is and how it might be used, and know it is not a real person (e.g. Alexa, Google Now, Siri).

I can explain the difference between things that are imaginary, 'made up' or 'make believe' and things that are 'true' or 'real'.

I can explain why some information I find online may not be real or true.



Managing Online Information KS2

I can demonstrate how to use key phrases in search engines to gather accurate information online.

I can explain what **autocomplete** is and how to choose the best suggestion.

I can explain how the internet can be used to sell and buy things.

I can explain the difference between a 'belief', an 'opinion' and a 'fact. and can give examples of how and where they might be shared online, e.g. in videos, memes, posts, news stories etc.

I can explain that not all opinions shared may be accepted as true or fair by others (e.g. monsters under the bed).

I can describe and demonstrate how we can get help from a trusted adult if we see content that makes us feel sad, uncomfortable worried or frightened.

It is important that learning outcomes are interpreted within contexts that are relevant to the learner's experience and are achieved through learning that is matched to the readiness of the learner. I can analyse information to make a judgement about probable accuracy and I understand why it is important to make my own decisions regarding content and that my decisions are respected by others.

I can describe how to search for information within a wide group of technologies and make a judgement about the probable accuracy (e.g. social media, image sites, video sites).

I can describe some of the methods used to encourage people to buy things online (e.g. advertising offers; in-app purchases, pop-ups) and can recognise some of these when they appear online.

I can explain why lots of people sharing the same opinions or beliefs online do not make those opinions or beliefs true.

I can explain that technology can be designed to act like or impersonate living things (e.g. **bots**) and describe what the benefits and the risks might be.

I can explain what is meant by **fake news** e.g. why some people will create stories or alter photographs and put them online to pretend something is true when it isn't.

I can explain the benefits and limitations of using different types of search technologies e.g. voice-activation search engine. I can explain how some technology can limit the information I aim presented with e.g. voice-activated searching giving one result.

I can explain what is meant by 'being sceptical'; I can give examples of when and why it is important to be 'sceptical'.

I can evaluate digital content and can explain how to make choices about what is trustworthy e.g. differentiating between adverts and search results.

I can explain key concepts including: information, reviews, fact, opinion, belief, validity, reliability and evidence.

I can identify ways the internet can draw us to information for different agendas, e.g. website notifications, **pop-ups**, targeted ads. I can explain how search engines work and how results are selected and ranked.

I can explain how to use search technologies effectively.

I can describe how some online information can be opinion and can offer examples.

I can explain how and why some people may present 'opinions' as 'facts'; why the popularity of an opinion or the personalities of those promoting it does not necessarily make it true, fair or perhaps even legal.

I can define the terms 'influence', 'manipulation' and 'persuasion' and explain how someone might encounter these online (e.g. advertising and 'ad targeting' and targeting for fake news).

I understand the concept of **persuasive design** and how it can be used to influences peoples' choices.



I can describe ways of identifying when online content has been commercially sponsored or boosted, (e.g. by commercial companies or by vloggers, content creators, influencers).

I can explain what is meant by the term 'stereotype', how 'stereotypes' are amplified and reinforced online, and why accepting 'stereotypes' may influence how people think about others.

I can describe how **fake news** may affect someone's emotions and behaviour, and explain why this may be harmful.

I can explain what is meant by a 'hoax'.
I can explain why someone would need to think carefully before they share.

I can demonstrate how to analyse and evaluate the validity of 'facts' and information and I can explain why using these strategies are important.

I can explain how companies and news providers target people with online news stories they are more likely to engage with and how to recognise this.

I can describe the difference between online misinformation and dis-information.

I can explain why information that is on a large number of sites may still be inaccurate or untrue. I can assess how this might happen (e.g. the sharing of misinformation or disinformation).

I can identify, flag and report inappropriate content.

Health, Wellbeing and Lifestyle EYFS and KS1

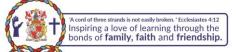
I can identify rules that help keep us safe and healthy in and beyond the home when using technology.

I can give some simple examples of these rules.

I can explain rules to keep myself safe when using technology both in and beyond the home.

I can explain simple guidance for using technology in different environments and settings e.g. accessing online technologies in public places and the home environment.

I can say how those rules / guides can help anyone accessing online technologies.



Health, Wellbeing and Lifestyle KS2

I can explain why spending too much time using technology can sometimes have a negative impact on anyone, e.g. mood, sleep, body, relationships; I can give some examples of both positive and negative activities where it is easy to spend a lot of time engaged (e.g. doing homework, games, films, videos).

I can explain why some online

activities have age restrictions.

and know who I can talk to if

gaming or web sites).

why it is important to follow them

others pressure me to watch or do something online that makes me feel

uncomfortable (e.g. age restricted

ips; I ca who

I can explain how using technology can be a distraction from other things, in both a positive and negative way.

I can identify times or situations when someone may need to limit the amount of time they use technology e.g. I can suggest strategies to help with limiting this time. I can describe ways technology can affect health and well-being both positively (e.g. mindfulness apps) and negatively.

I can describe some strategies, tips or advice to promote health and wellbeing with regards to technology.

I recognise the benefits and risks of accessing information about health and well-being online and how we should balance this with talking to trusted adults and professionals.

I can explain how and why some apps and games may request or take payment for additional content (e.g. in-app purchases, lootboxes) and explain the importance of seeking permission from a trusted adult before purchasing. I can describe common systems that regulate age-related content (e.g. **PEGI**, **BBFC**, parental warnings) and describe their purpose.

I recognise and can discuss the pressures that technology can place on someone and how / when they could manage this.

I can recognise features of **persuasive design** and how they are used to keep users engaged (current and future use).

I can assess and action different strategies to limit the impact of technology on health (e.g. **night-shift mode**, regular breaks, correct posture, sleep, diet and exercise).

Privacy and Security EYFS and KS1

I can identify some simple examples of my personal information (e.g. name, address, birthday, age, location).	I can explain that passwords are used to protect information, accounts and devices.	I can explain how passwords can be used to protect information, accounts and devices.
I can describe who would be trustworthy to share this information with; I can explain why	I can recognise more detailed examples of information that is personal to someone (e.g where someone lives and goes to school, family names).	I can explain and give examples of what is meant by 'private' and 'keeping things private'.
they are trusted.	I can explain why it is important to always ask a trusted adult before sharing any personal	I can describe and explain some rules for keeping personal information private (e.g. creating and protecting passwords).
	information online, belonging to myself or others.	I can explain how some people may have devices in their homes connected to the internet and give examples (e.g. lights, fridges, toys, televisions).

Privacy and Security KS2

I can describe simple strategies for creating and keeping passwords private.

I can give reasons why someone should only share information with people they choose to and can trust. I can explain that if they are not sure or feel pressured then they should tell a trusted adult.

I can describe how connected devices can collect and share anyone's information with others. I can describe strategies for keeping personal information private, depending on context.

I can explain that internet use is never fully private and is monitored, e.g. adult supervision.

I can describe how some online services may seek consent to store information about me; I know how to respond appropriately and who I can ask if I am not sure.

I know what the **digital age of consent** is and the impact this has on online services asking for consent. I can explain what a **strong password** is and demonstrate how to create one.

I can explain how many free apps or services may read and share private information (e.g. friends, contacts, likes, images, videos, voice, messages, geolocation) with others.

I can explain what app permissions are and can give some examples. I can describe effective ways people can manage passwords (e.g. storing them securely or saving them in the browser).

I can explain what to do if a password is shared, lost or stolen.

I can describe how and why people should keep their software and apps up to date, e.g. auto updates.

I can describe simple ways to increase privacy on apps and services that provide privacy settings.

I can describe ways in which some online content targets people to gain money or information illegally; I can describe strategies to help me identify such content (e.g. scams, phishing).

I know that online services have **terms** and conditions that govern their use.

Copyright and Ownership EYFS and KS1

I know that work I create belongs to me.	I can explain why work I create using technology belongs to me.	I can recognise that content on the internet may belong to other people.	
I can name my work so that others know it belongs to me.	I can say why it belongs to me (e.g. 'I designed it' or 'I filmed it'').	I can describe why other people's work belongs to them.	
	I can save my work under a suitable title / name so that others know it belongs to me (e.g. filename, name on content).		
	I understand that work created by others does not belong to me even if I save a copy.		


Copyright and Ownership KS2

I can explain why copying someone else's work from the internet without permission isn't fair and can explain what problems this might cause. When searching on the internet for content to use, I can explain why I need to consider who owns it and whether I have the right to reuse it.

I can give some simple examples of content which I must not use without permission from the owner, e.g. videos, music, images. I can assess and justify when it is acceptable to use the work of others.

I can give examples of content that is permitted to be reused and know how this content can be found online. I can demonstrate the use of search tools to find and access online content which can be reused by others.

I can demonstrate how to make references to and acknowledge sources I have used from the internet.



Online Safety Key Assessment Outcomes

UKCCIS Education for a Connected World – Suggested EYFS Statements (June 2020)

*Self-image and identity - This strand explores the differences between online and offline identity beginning with self-awareness, shaping online identities and how media impacts on gender and stereotypes. It identifies effective routes for reporting and support and explores the impact of online technologies on self-image and behaviour. I can recognise, online or offline, that anyone can say 'no' / 'please stop' / 'I'll tell' / 'I'll ask' to somebody who makes them feel sad, uncomfortable, embarrassed or upset.	*Online relationships - This strand explores how technology shapes communication styles and identifies strategies for positive relationships in online communities. It offers opportunities to discuss relationships and behaviours that may lead to harm and how positive online interaction can empower and amplify voice. I can recognise some ways in which the internet can be used to communicate. I can give examples of how I (might) use technology to communicate with people I know.	Online reputation - This strand explores the concept of reputation and how others may use online information to make judgements. It offers opportunities to develop strategies to manage personal digital content effectively and capitalise on technology's capacity to create effective positive profiles. I can identify ways that I can put information on the internet.	*Online bullying - This strand explores bullying and other online aggression and how technology impacts those issues. It offers strategies for effective reporting and intervention and considers how bullying and other aggressive behaviour relates to legislation. I can describe ways that some people can be unkind online. I can offer examples of how this can make others feel.
Managing online information - This strand explores how online information is found, viewed and interpreted. It offers strategies for effective searching, critical evaluation and ethical publishing. I can talk about how I can use the internet to find things out. I can identify devices I could use to access information on the internet.	*Health, Well-being and lifestyle - This strand explores the impact that technology has on health, well-being and lifestyle. It also includes understanding negative behaviours and issues amplified and sustained by online technologies and the strategies for dealing with them. I can identify rules that help keep us safe and healthy in and beyond the home when using technology. I can give some simple examples of these rules.	Privacy and security - This strand explores how personal online information can be used, stored, processed and shared. It offers both behavioural and technical strategies to limit impact on privacy and protect data and systems against compromise. I can identify some simple examples of my personal information (e.g. name, address, birthday, age, location). I can describe who would be trustworthy to share this information with; I can explain why they are trusted.	Copyright and ownership - This strand explores the concept of ownership of online content. It explores strategies for protecting personal content and crediting the rights of others as well as addressing potential consequences of illegal access, download and distribution. I know that work I create belongs to me. I can name my work so that others know it belongs to me.

UKCCIS Education for a Connected World – Suggested Year 1 Statements (June 2020)

*Self-image and identity - This strand explores the differences between online and offline identity beginning with self-awareness, shaping online identities and how media impacts on gender and stereotypes. It identifies effective routes for reporting and support and explores the impact of online technologies on self-image and behaviour.	*Online relationships - This strand explores how technology shapes communication styles and identifies strategies for positive relationships in online communities. It offers opportunities to discuss relationships and behaviours that may lead to harm and how positive online interaction can empower and amplify voice.	Online reputation - This strand explores the concept of reputation and how others may use online information to make judgements. It offers opportunities to develop strategies to manage personal digital content effectively and capitalise on technology's capacity to create effective positive profiles.	*Online bullying - This strand explores bullying and other online aggression and how technology impacts those issues. It offers strategies for effective reporting and intervention and considers how bullying and other aggressive behaviour relates to legislation.
I can recognise that there may be people online who could make me feel sad, embarrassed or upset. If something happens that makes me feel sad, worried, uncomfortable or frightened I can give examples of when and how to speak to an adult I can trust.	I can give examples of when I should ask permission to do something online and explain why this is important. I can use the internet with adult support to communicate with people I know (e.g. video call apps or services). I can explain why it is important to be considerate and kind to people online and to respect their choices. I can explain why things one person finds funny or sad online may not always be seen in the same way by others.	I can recognise that information can stay online and could be copied. I can describe what information I should not put online without asking a trusted adult first.	I can describe how to behave online in ways that do not upset others and can give examples.
Managing online information - This strand explores how online information is found, viewed and interpreted. It offers strategies for effective searching, critical evaluation and ethical publishing.	*Health, Well-being and lifestyle - This strand explores the impact that technology has on health, well-being and lifestyle. It also includes understanding negative behaviours and issues amplified and sustained by online technologies and the strategies for dealing with them.	Privacy and security - This strand explores how personal online information can be used, stored, processed and shared. It offers both behavioural and technical strategies to limit impact on privacy and protect data and systems against compromise.	Copyright and ownership - This strand explores the concept of ownership of online content. It explores strategies for protecting personal content and crediting the rights of others as well as addressing potential consequences of illegal access, download and distribution.
I can give simple examples of how to find information using digital technologies, e.g. search engines, voice activated searching). I know / understand that we can encounter a range of things online including things we like and don't like as well as things which are real or make believe / a joke. I know how to get help from a trusted adult if we see content that makes us feel sad, uncomfortable worried or frightened.	I can explain rules to keep myself safe when using technology both in and beyond the home.	I can explain that passwords are used to protect information, accounts and devices. I can recognise more detailed examples of information that is personal to someone (e.g where someone lives and goes to school, family names). I can explain why it is important to always ask a trusted adult before sharing any personal information online, belonging to myself or others.	I can explain why work I create using technology belongs to me. I can say why it belongs to me (e.g. 'I designed it' or 'I filmed it''). I can save my work under a suitable title / name so that others know it belongs to me (e.g. filename, name on content). I understand that work created by others does not belong to me even if I save a copy.

UKCCIS Education for a Connected World – Suggested Year 2 Statements (June 2020)

*Self-image and identity - This strand explores the differences between online and offline identity beginning with self-awareness, shaping online identities and how media impacts on gender and stereotypes. It identifies effective routes for reporting and support and explores the impact of online technologies on self-image and behaviour. I can explain how other people may look and act	*Online relationships - This strand explores how technology shapes communication styles and identifies strategies for positive relationships in online communities. It offers opportunities to discuss relationships and behaviours that may lead to harm and how positive online interaction can empower and amplify voice. I can give examples of how someone might use technology	Online reputation - This strand explores the concept of reputation and how others may use online information to make judgements. It offers opportunities to develop strategies to manage personal digital content effectively and capitalise on technology's capacity to create effective positive profiles. I can explain how information put online about me can last	*Online bullying - This strand explores bullying and other online aggression and how technology impacts those issues. It offers strategies for effective reporting and intervention and considers how bullying and other aggressive behaviour relates to legislation. I can explain what bullying is, how people may bully others
differently online and offline. I can give examples of issues online that might make someone feel sad, worried, uncomfortable or frightened; I can give examples of how they might get help.	to communicate with others they don't also know offline and explain why this might be risky. (e.g. email, online gaming, a pen-pal in another school / country). I can explain who I should ask before sharing things about myself or others online. I can describe different ways to ask for, give, or deny my permission online and can identify who can help me if I am not sure. I can explain why I have a right to say 'no' or 'I will have to ask someone'. I can explain who can help me if I feel under pressure to agree to something I am unsure about or don't want to do. I can identify who can help me if something happens online without my consent. I can explain how it may make others feel if I do not ask their permission or ignore their answers before sharing something about them online. I can explain why I should always ask a trusted adult before clicking 'yes', 'agree' or 'accept' online.	for a long time. I can describe how anyone's online information could be seen by others. I know who to talk to if something has been put online without consent or if it is incorrect.	and how bullying can make someone feel. I can explain why anyone who experiences bullying is not to blame. I can talk about how anyone experiencing bullying can get help.
Managing online information - This strand explores how online information is found, viewed and interpreted. It offers strategies for effective searching, critical evaluation and ethical publishing.	*Health, Well-being and lifestyle - This strand explores the impact that technology has on health, well-being and lifestyle. It also includes understanding negative behaviours and issues amplified and sustained by online technologies and the strategies for dealing with them.	Privacy and security - This strand explores how personal online information can be used, stored, processed and shared. It offers both behavioural and technical strategies to limit impact on privacy and protect data and systems against compromise.	Copyright and ownership - This strand explores the concept of ownership of online content. It explores strategies for protecting personal content and crediting the rights of others as well as addressing potential consequences of illegal access, download and distribution.
I can use simple keywords in search engines. I can demonstrate how to navigate a simple webpage to get to information I need (e.g. home, forward, back buttons; links, tabs and sections). I can explain what voice activated searching is and how it might be used, and know it is not a real person (e.g. Alexa, Google Now, Siri). I can explain the difference between things that are imaginary, 'made up' or 'make believe' and things that are 'true' or 'real'. I can explain why some information I find online may not be real or true.	I can explain simple guidance for using technology in different environments and settings e.g. accessing online technologies in public places and the home environment. I can say how those rules / guides can help anyone accessing online technologies.	I can explain how passwords can be used to protect information, accounts and devices. I can explain and give examples of what is meant by 'private' and 'keeping things private'. I can describe and explain some rules for keeping personal information private (e.g. creating and protecting passwords). I can explain how some people may have devices in their homes connected to the internet and give examples (e.g. lights, fridges, toys, televisions).	I can recognise that content on the internet may belong to other people. I can describe why other people's work belongs to them.

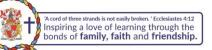
Page | 23

"The more that you read, the more things you will know. The more that you learn, the more places you'll go." — Dr. Seuss,

UKCCIS Education for a Connected World – Suggested Year 3 Statements (June 2020)

*Self-image and identity - This strand explores the differences between online and offline identity beginning with self-awareness, shaping online identities and how media impacts on gender and stereotypes. It identifies effective routes for reporting and support and explores the impact of online technologies on self-image and behaviour. I can explain what is meant by the term 'identity'. I can explain how I can represent myself in different ways online. I can explain ways in which someone might change their identity depending on what they are doing online (e.g. gaming; using an avatar; social media) and why.	*Online relationships - This strand explores how technology shapes communication styles and identifies strategies for positive relationships in online communities. It offers opportunities to discuss relationships and behaviours that may lead to harm and how positive online interaction can empower and amplify voice. I can describe ways people who have similar likes and interests can get together online. I can explain what it means to 'know someone' online and why this might be different from knowing someone offline. I can explain what is meant by 'trusting someone online', why this is different from 'liking someone online', and why it is important to be careful about who to trust online including what information and content they are trusted with. I can explain why someone may change their mind about trusting anyone with something if they feel nervous, uncomfortable or worried. I can explain how someone's feelings can be hurt by what is said or written online. I can explain the importance of giving and gaining permission before sharing things online; how the principles of sharing online is the same as sharing offline e.g. sharing images and videos.	Online reputation - This strand explores the concept of reputation and how others may use online information to make judgements. It offers opportunities to develop strategies to manage personal digital content effectively and capitalise on technology's capacity to create effective positive profiles. I can explain how to search for information about others online. I can give examples of what anyone may or may not be willing to share about themselves online. I can explain the need to be careful before sharing anything personal. I can explain who someone can ask if they are unsure about putting something online.	*Online bullying - This strand explores bullying and other online aggression and how technology impacts those issues. It offers strategies for effective reporting and intervention and considers how bullying and other aggressive behaviour relates to legislation. I can describe appropriate ways to behave towards other people online and why this is important. I can give examples of how bullying behaviour could appear online and how someone can get support.
Managing online information - This strand explores how online information is found, viewed and interpreted. It offers strategies for effective searching, critical evaluation and ethical publishing.	*Health, Well-being and lifestyle - This strand explores the impact that technology has on health, well-being and lifestyle. It also includes understanding negative behaviours and issues amplified and sustained by online technologies and the strategies for dealing with them.	Privacy and security - This strand explores how personal online information can be used, stored, processed and shared. It offers both behavioural and technical strategies to limit impact on privacy and protect data and systems against compromise.	Copyright and ownership - This strand explores the concept of ownership of online content. It explores strategies for protecting personal content and crediting the rights of others as well as addressing potential consequences of illegal access, download and distribution.
I can demonstrate how to use key phrases in search engines to gather accurate information online. I can explain what autocomplete is and how to choose the best suggestion. I can explain how the internet can be used to sell and buy things. I can explain the difference between a 'belief', an 'opinion' and a 'fact. and can give examples of how and where they might be shared online, e.g. in videos, memes, posts, news stories etc. I can explain that not all opinions shared may be accepted as true or fair by others (e.g. monsters under the bed). I can describe and demonstrate how we can get help from a trusted adult if we see content that makes us feel sad, uncomfortable worried or frightened.	I can explain why spending too much time using technology can sometimes have a negative impact on anyone, e.g. mood, sleep, body, relationships; I can give some examples of both positive and negative activities where it is easy to spend a lot of time engaged (e.g. doing homework, games, films, videos). I can explain why some online activities have age restrictions, why it is important to follow them and know who I can talk to if others pressure me to watch or do something online that makes me feel uncomfortable (e.g. age restricted gaming or web sites).	I can describe simple strategies for creating and keeping passwords private. I can give reasons why someone should only share information with people they choose to and can trust. I can explain that if they are not sure or feel pressured then they should tell a trusted adult. I can describe how connected devices can collect and share anyone's information with others.	I can explain why copying someone else's work from the internet without permission isn't fair and can explain what problems this might cause.

"The more that you read, the more things you will know. The more that you learn, the more places you'll go." — Dr. Seuss,



UKCCIS Education for a Connected World – Suggested Year 4 Statements (June 2020)

*Self-image and identity - This strand explores the differences between online and offline identity beginning with self-awareness, shaping online identities and how media impacts on gender and stereotypes. It identifies effective routes for reporting and support and explores the impact of online technologies on self-image and behaviour. I can explain how my online identity can be different to my offline identity. I can describe positive ways for someone to interact with others online and understand how this will positively impact on how others perceive them. I can explain that others online can pretend to be someone else, including my friends, and can suggest reasons why they might do this.	*Online relationships - This strand explores how technology shapes communication styles and identifies strategies for positive relationships in online communities. It offers opportunities to discuss relationships and behaviours that may lead to harm and how positive online interaction can empower and amplify voice. I can describe strategies for safe and fun experiences in a range of online social environments (e.g. livestreaming, gaming platforms). I can give examples of how to be respectful to others online and describe how to recognise healthy and unhealthy online behaviours. I can explain how content shared online may feel unimportant to one person but may be important to other people's thoughts feelings and beliefs.	Online reputation - This strand explores the concept of reputation and how others may use online information to make judgements. It offers opportunities to develop strategies to manage personal digital content effectively and capitalise on technology's capacity to create effective positive profiles. I can describe how to find out information about others by searching online. I can explain ways that some of the information about anyone online could have been created, copied or shared by others.	*Online bullying - This strand explores bullying and other online aggression and how technology impacts those issues. It offers strategies for effective reporting and intervention and considers how bullying and other aggressive behaviour relates to legislation. I can recognise when someone is upset, hurt or angry online. I can describe ways people can be bullied through a range of media (e.g. image, video, text, chat). I can explain why people need to think carefully about how content they post might affect others, their feelings and how it may affect how others feel about them (their reputation).
Managing online information - This strand explores how online information is found, viewed and interpreted. It offers strategies for effective searching, critical evaluation and ethical publishing.	*Health, Well-being and lifestyle - This strand explores the impact that technology has on health, well-being and lifestyle. It also includes understanding negative behaviours and issues amplified and sustained by online technologies and the strategies for dealing with them.	Privacy and security - This strand explores how personal online information can be used, stored, processed and shared. It offers both behavioural and technical strategies to limit impact on privacy and protect data and systems against compromise.	Copyright and ownership - This strand explores the concept of ownership of online content. It explores strategies for protecting personal content and crediting the rights of others as well as addressing potential consequences of illegal access, download and distribution.
I can analyse information to make a judgement about probable accuracy and I understand why it is important to make my own decisions regarding content and that my decisions are respected by others. I can describe how to search for information within a wide group of technologies and make a judgement about the probable accuracy (e.g. social media, image sites, video sites). I can describe some of the methods used to encourage people to buy things online (e.g. advertising offers; in-app purchases, pop-ups) and can recognise some of these when they appear online. I can explain why lots of people sharing the same opinions or beliefs online do not make those opinions or beliefs true. I can explain that technology can be designed to act like or impersonate living things (e.g. bots) and describe what the benefits and the risks might be. I can explain what is meant by fake news e.g. why some people will create stories or alter photographs and put them online to pretend something is true when it isn't.	I can explain how using technology can be a distraction from other things, in both a positive and negative way. I can identify times or situations when someone may need to limit the amount of time they use technology e.g. I can suggest strategies to help with limiting this time.	I can describe strategies for keeping personal information private, depending on context. I can explain that internet use is never fully private and is monitored, e.g. adult supervision. I can describe how some online services may seek consent to store information about me; I know how to respond appropriately and who I can ask if I am not sure. I know what the digital age of consent is and the impact this has on online services asking for consent.	When searching on the internet for content to use, I can explain why I need to consider who owns it and whether I have the right to reuse it. I can give some simple examples of content which I must not use without permission from the owner, e.g. videos, music, images.

UKCCIS Education for a Connected World – Suggested Year 5 Statements (June 2020)

*Self-image and identity - This strand explores the differences between online and offline identity beginning with self-awareness, shaping online identities and how media impacts on gender and stereotypes. It identifies effective routes for reporting and support and explores the impact of online technologies on self-image and behaviour.	*Online relationships - This strand explores how technology shapes communication styles and identifies strategies for positive relationships in online communities. It offers opportunities to discuss relationships and behaviours that may lead to harm and how positive online interaction can empower and amplify voice.	Online reputation - This strand explores the concept of reputation and how others may use online information to make judgements. It offers opportunities to develop strategies to manage personal digital content effectively and capitalise on technology's capacity to create effective positive profiles.	*Online bullying - This strand explores bullying and other online aggression and how technology impacts those issues. It offers strategies for effective reporting and intervention and considers how bullying and other aggressive behaviour relates to legislation.
I can explain how identity online can be copied, modified or altered.	I can give examples of technology-specific forms of communication (e.g. emojis, memes and GIFs).	I can search for information about an individual online and summarise the information found.	I can recognise online bullying can be different to bullying in the physical world and can describe some of those differences.
I can demonstrate how to make responsible choices about having an online identity, depending on context.	I can explain that there are some people I communicate with online who may want to do me or my friends harm. I can recognise that this is not my / our fault.	I can describe ways that information about anyone online can be used by others to make judgments about an individual and why these may be incorrect.	I can describe how what one person perceives as playful joking and teasing (including 'banter') might be experienced by others as bullying.
	I can describe some of the ways people may be involved in online communities and describe how they might collaborate constructively with others and make positive contributions. (e.g. gaming communities or social media		I can explain how anyone can get help if they are being bullied online and identify when to tell a trusted adult.
	groups). I can explain how someone can get help if they are having problems and identify when to tell a trusted adult.		I can identify a range of ways to report concerns and access support both in school and at home about online bullying.
	I can demonstrate how to support others (including those who are having difficulties) online.		I can explain how to block abusive users. I can describe the helpline services which can help people experiencing bullying, and how to access them (e.g.
			Childline or The Mix).
Managing online information - This strand explores how online information is found, viewed and interpreted. It offers strategies for effective searching, critical evaluation and ethical publishing. I can explain the benefits and limitations of using different types of search technologies e.g. voice-activation search engine. I can explain how some technology can limit the	*Health, Well-being and lifestyle - This strand explores the impact that technology has on health, well-being and lifestyle. It also includes understanding negative behaviours and issues amplified and sustained by online technologies and the strategies for dealing with them. I can describe ways technology can affect health and well-being both positively (e.g. mindfulness apps) and negatively.	Privacy and security - This strand explores how personal online information can be used, stored, processed and shared. It offers both behavioural and technical strategies to limit impact on privacy and protect data and systems against compromise. I can explain what a strong password is and demonstrate how to create one.	Copyright and ownership - This strand explores the concept of ownership of online content. It explores strategies for protecting personal content and crediting the rights of others as well as addressing potential consequences of illegal access, download and distribution. I can assess and justify when it is acceptable to use the work of others.
information I aim presented with e.g. voice-activated searching giving one result. I can explain what is meant by 'being sceptical'; I can give	I can describe some strategies, tips or advice to promote health and well-being with regards to technology.	I can explain how many free apps or services may read and share private information (e.g. friends, contacts, likes, images, videos, voice, messages, geolocation) with others.	I can give examples of content that is permitted to be reused and know how this content can be found online.
examples of when and why it is important to be 'sceptical'. I can evaluate digital content and can explain how to make choices about what is trustworthy e.g. differentiating	I recognise the benefits and risks of accessing information about health and well-being online and how we should balance this with talking to trusted adults and professionals.	I can explain what app permissions are and can give some examples.	
l can explain key concepts including: information, reviews, fact, opinion, belief, validity, reliability and evidence.	I can explain how and why some apps and games may request or take payment for additional content (e.g. in-app purchases, lootboxes) and explain the importance of seeking permission from a trusted adult before purchasing.		
I can identify ways the internet can draw us to information for different agendas, e.g. website notifications, pop-ups, targeted ads.			

I can describe ways of identifying when online content has		
been commercially sponsored or boosted, (e.g. by		
commercial companies or by vloggers, content creators,		
influencers).		
I can explain what is meant by the term 'stereotype', how		
'stereotypes' are amplified and reinforced online, and why		
accepting 'stereotypes' may influence how people think		
about others.		
about others.		
I can describe how fake news may affect someone's		
emotions and behaviour, and explain why this may be		
harmful.		
I can explain what is meant by a 'hoax'. I can explain why		
someone would need to think carefully before they share.		

UKCCIS Education for a Connected World – Suggested Year 6 Statements (June 2020)

*Self-image and identity - This strand explores the differences between online and offline identity beginning with self-awareness, shaping online identities and how media impacts on gender and stereotypes. It identifies effective routes for reporting and support and explores the impact of online technologies on self-image and behaviour.	*Online relationships - This strand explores how technology shapes communication styles and identifies strategies for positive relationships in online communities. It offers opportunities to discuss relationships and behaviours that may lead to harm and how positive online interaction can empower and amplify voice.	Online reputation - This strand explores the concept of reputation and how others may use online information to make judgements. It offers opportunities to develop strategies to manage personal digital content effectively and capitalise on technology's capacity to create effective positive profiles.	*Online bullying - This strand explores bullying and other online aggression and how technology impacts those issues. It offers strategies for effective reporting and intervention and considers how bullying and other aggressive behaviour relates to legislation.
I can identify and critically evaluate online content relating to gender, race, religion, disability, culture and other groups, and explain why it is important to challenge and reject inappropriate representations online. I can describe issues online that could make anyone feel sad, worried, uncomfortable or frightened. I know and can give examples of how to get help, both on and offline. I can explain the importance of asking until I get the help needed.	I can explain how sharing something online may have an impact either positively or negatively. I can describe how to be kind and show respect for others online including the importance of respecting boundaries regarding what is shared about them online and how to support them if others do not. I can describe how things shared privately online can have unintended consequences for others. e.g. screen-grabs. I can explain that taking or sharing inappropriate images of someone (e.g. embarrassing images), even if they say it is okay, may have an impact for the sharer and others; and	I can explain the ways in which anyone can develop a positive online reputation. I can explain strategies anyone can use to protect their 'digital personality' and online reputation, including degrees of anonymity.	I can describe how to capture bullying content as evidence (e.g screen-grab, URL, profile) to share with others who can help me. I can explain how someone would report online bullying in different contexts.
Managing online information - This strand explores how online information is found, viewed and interpreted. It offers strategies for effective searching, critical evaluation and ethical publishing.	who can help if someone is worried about this. *Health, Well-being and lifestyle - This strand explores the impact that technology has on health, wellbeing and lifestyle. It also includes understanding negative behaviours and issues amplified and sustained by online technologies and the strategies for dealing with them.	Privacy and security - This strand explores how personal online information can be used, stored, processed and shared. It offers both behavioural and technical strategies to limit impact on privacy and protect data and systems against compromise.	Copyright and ownership - This strand explores the concept of ownership of online content. It explores strategies for protecting personal content and crediting the rights of others as well as addressing potential consequences of illegal access, download and distribution.
I can explain how search engines work and how results are selected and ranked.	I can describe common systems that regulate age-related content (e.g. PEGI, BBFC, parental warnings) and describe their purpose.	I can describe effective ways people can manage passwords (e.g. storing them securely or saving them in the browser).	I can demonstrate the use of search tools to find and access online content which can be reused by others.
I can explain how to use search technologies effectively. I can describe how some online information can be opinion and can offer examples.	I recognise and can discuss the pressures that technology can place on someone and how / when they could manage this.	I can explain what to do if a password is shared, lost or stolen.	I can demonstrate how to make references to and acknowledge sources I have used from the internet.
I can explain how and why some people may present 'opinions' as 'facts'; why the popularity of an opinion or the personalities of those promoting it does not necessarily make it true, fair	I can recognise features of persuasive design and how they are used to keep users engaged (current and future use). I can assess and action different strategies to limit the	I can describe how and why people should keep their software and apps up to date, e.g. auto updates. I can describe simple ways to increase privacy on apps and services that provide privacy settings.	
or perhaps even legal. I can define the terms 'influence', 'manipulation' and 'persuasion' and explain how someone might encounter these online (e.g. advertising and 'ad targeting' and targeting for fake news).	impact of technology on health (e.g. night-shift mode, regular breaks, correct posture, sleep, diet and exercise).	I can describe ways in which some online content targets people to gain money or information illegally; I can describe strategies to help me identify such content (e.g. scams, phishing).	
I understand the concept of persuasive design and how it can be used to influences peoples' choices.		I know that online services have terms and conditions that govern their use.	
I can demonstrate how to analyse and evaluate the validity of 'facts' and information and I can explain why using these strategies are important.			

I can explain how companies and news providers target people with online news stories they are more likely to engage with and how to recognise this.		
I can describe the difference between on-line misinformation and dis-information.		
I can explain why information that is on a large number of sites may still be inaccurate or untrue. I can assess how this might happen (e.g. the sharing of misinformation or disinformation).		
I can identify flag and report inappropriate content		