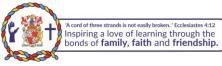


Mathematics Statement of Intent

At Folksworth Church of England Primary School we know that the knowledge and skills developed through Mathematics is transferrable to other areas, not only within school learning but later on in life. Mathematics is an integral part of our broad and balanced curriculum where we endeavour to ensure that children develop an enjoyment, perseverance and enthusiasm for maths that will stay with them throughout their lives and empower them into adulthood.

We believe that unlocking mathematical fluency is an essential skill for all learners and is a pre-requisite to being able to reason and solve problems mathematically. Our mathematical curriculum is delivered through practical activities, through the use of concrete materials alongside models and images and using our outdoor environment to support learning. We want our children to be able to solve problems, to reason, to think logically and to work systematically and accurately. Arithmetic and basic math skills are practised daily to ensure key mathematical concepts are embedded and children can recall this information to see the links between topics in Maths.

We challenge our children in all areas of Mathematics to allow them to flourish as mathematical thinkers. We aim to develop a positive culture of deep understanding, confidence and competence in maths that produces strong, secure learning.



Mathematics Unit Overview

	Autumn 1	Autumn 2	Spring 1	Spring 2	Summer 1	Summer 2
No. and	Number Sense	Measurement	Addition and Subtraction	Geometry	Multiplication and Division	Number Sense
Year 1	Addition and Subtraction	Number Sense	Number Sense	Fractions	Measurement	Addition and Subtraction
	Number Sense	Measurement	Four Operations	Geometry	Four Operations	Number Sense
Year 2	Addition and Subtraction	Multiplication and Division	Statistics	Fractions	Measurement	Fractions
	Number Sense	Measurement	Four Operations	Geometry	Four Operations	Fractions
Year 3	Addition and Subtraction	Multiplication and Division	Statistics	Fractions	Measurement	Consolidation
	Number Sense	Measurement	Four Operations	Geometry	Four Operations	Fractions, Decimals
Year 4	Addition and Subtraction	Multiplication and Division	Statistics	Fractions, Decimals	Measurement	Consolidation
	Number Sense	Measurement	Four Operations	Geometry	Four Operations	Fractions, Decimals and
Year 5	Addition and Subtraction	Multiplication and Division	Statistics	Fractions, Decimals and Percentages	Measurement	Percentages Consolidation
	Number Sense	Measurement	Four Operations	Geometry	Four Operations	Fractions, Decimals and
Year 6	Addition and Subtraction	Multiplication and Division	Statistics	Fractions, Decimals and Percentages	Measurement	Percentages Consolidation

Page | 2



Mathematics Progression of Knowledge and Skills

EYFS	Year 1	Year 2	Year 3	Year 4	Year 5	Year 6			
Number sense									
Number) Have a deep nderstanding of number to 10, ncluding the composition of each umber Subitise (recognise quantities rithout counting) up to 5 Numerical Patterns) Verbally ount beyond 20, recognising the attern of the counting system Compare quantities up to 10 in liferent contexts, recognising rhen one quantity is greater than, ses than or the same as the other uantity	Count to and across 100, forwards and backwards, beginning with 0 or 1, or from any given number Count, read and write numbers to 100 in numerals; count in multiples of 2s, 5s and 10s Given a number, identify 1 more and 1 less Identify and represent numbers using objects and pictorial representations including the number line, and use the language of: equal to, more than, less than (fewer), most, least Read and write numbers from 1 to 20 in numerals and words	Count In steps of 2, 3, and 5 from 0, and In 10s from any number, forward and backward Recognise the place value of each digit In a two-digit number (10s, 1s) Identify, represent and estimate numbers using different representations, including the number line Compare and order numbers from 0 up to 100; use ζ, > and = signs Read and write numbers to at least 100 in numerals and in words Recall doubles and halves up to 20 Recall all number bonds to and within 10 and use these to reason with and calculate bonds to and within 20 Use place value and number facts to solve problems Use estimation to check that his/ her answers to a calculation are reasonable	Count from 0 In multiples of 4, 8, 50 and 100; find 10 or 100 more or less than a given number Recognise the place value of each digit in a 3-digit number (100s, 10s, 1s) Compare and order numbers up to 1,000 identify, represent and estimate numbers using different representations Read and write numbers up to 1,000 in numerals and in words Solve number problems and practical problems involving these ideas	Count in multiples of 6, 7, 9, 25 and 1,000 Find 1,000 more or less than a given number Count backwards through 0 to Include negative numbers Recognise the place value of each digit in a four-digit number (1,000s, 100s, 10s, and 1s) Order and compare numbers beyond 1,000 Identify, represent and estimate numbers using different representations Round any number to the nearest 10, 100 or 1,000 Solve number and practical problems that involve all of the above and with increasingly large positive numbers Read roman numerals to 100 (1 to c) and know that over time, the numeral system changed to include the concept of 0 and place value	Read, write, order and compare numbers to at least 1,000,000 and determine the value of each digit Count forwards or backwards In steps of powers of 10 for any given number up to 1,000,000 Interpret negative numbers in context, count forwards and backwards with positive and negative whole numbers, including through 0 Round any number up to 1,000,000 to the nearest 10, 100, 1,000, 10,000 and 100,000 Solve number problems and practical problems that Involve all of the above Read roman numerals to 1,000 (m) and recognise years written in roman numerals	Read, write, order and compare numbers up to 10,000,000 and determine the value of each dig Round any whole number to a required degree of accuracy Use negative numbers in conte and calculate intervals across (Solve number and practical problems that involve all of the above			

Page | 3

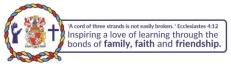


EYFS	Year 1	Year 2	Year 3	Year 4	Year 5	Year 6
			Addition & Subtraction			
(Number) Automatically recall (without reference to rhymes, counting or other alds) number bonds up to 5 (including subtraction facts) and some number bonds to 10, including double facts. (Numerical Patterns) Compare quantities up to 10 in different contexts, recognising when one quantity is greater than, less than or the same as the other quantity	Read, write and interpret mathematical statements involving addition (+), subtraction (-) and equals (=) signs Represent and use number bonds and related subtraction facts within 20 Add and subtract onedigit and two-digit numbers to 20, including 0 Solve one-step problems that involve addition and subtraction, using concrete objects and pictorial representations, and missing number problems such as 7 = ? - 9	Solve problems with addition and subtraction: using concrete objects and pictorial representations, including those involving numbers, quantities and measures Solve problems with addition and subtraction: applying their increasing knowledge of mental and written methods Recall and use addition and subtraction facts to 20 fluently, and derive and use related facts up to 100 Add and subtract numbers using concrete objects, pictorial representations, and mentally, including: - a two-digit number and 1s - a two-digit numbers - adding 3 one-digit numbers - show that addition of 2 numbers can be done in any order (commutative) and subtraction of 1 number from another cannot Recognise and use the Inverse relationship between addition and subtraction and use this to check calculations and solve missing number problems	Add and subtract numbers mentally, including: - a three-digit number and 1s - a three-digit number and 10s - a three-digit number and 100s Add and subtract numbers with up to 3 digits, using formal written methods of columnar addition and subtraction Estimate the answer to a calculation and use inverse operations to check answers Solve problems, including missing number problems, using number facts, place value, and more complex addition and subtraction	Add and subtract numbers with up to 4 digits using the formal written methods of columnar addition and subtraction where appropriate Estimate and use inverse operations to check answers to a calculation Solve addition and subtraction two-step problems in contexts, deciding which operations and methods to use and why	Add and subtract whole numbers with more than 4 digits, including using formal written methods (columnar addition and subtraction) Add and subtract numbers mentally with increasingly large numbers Use rounding to check answers to calculations and determine, in the context of a problem, levels of accuracy Solve addition and subtraction multi-step problems in contexts, deciding which operations and methods to use and why	Use their knowledge of the order of operations to carry out calculations involving the 4 operations Solve addition and subtraction multi-step problems in contexts, deciding which operations and methods to use and why Solve problems involving addition, subtraction, multiplication and division Use estimation to check answers to calculations and determine, in the context of a problem, an appropriate degree of accuracy Perform mental calculations, including with mixed operations and large numbers



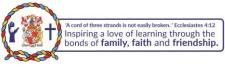
EYFS	Year 1	Year 2	Year 3	Year 4	Year 5	Year 6
			Multiplication & Division			
(Number) Automatically recall (without reference to rhymes, counting or other aids) number bonds up to 5 (including subtraction facts) and some number bonds to 10, including double facts. (Numerical Patterns) Explore and represent patterns within numbers up to 10, including evens and odds, double facts and how quantities can be distributed equally	Solve one-step problems involving multiplication and division, by calculating the answer using concrete objects, pictorial representations and arrays with the support of the teacher	Recall and use multiplication and division facts for the 2, 5 and 10 multiplication tables, including recognising odd and even numbers Say the nearest multiples of 10 to a given 2 digit number Calculate mathematical statements for multiplication and division within the multiplication tables and write them using the multiplication (~), division (-) and equals (=) signs Show that multiplication of 2 numbers can be done in any order (commutative) and division of 1 number by another cannot Solve problems involving multiplication and division, using materials, arrays, repeated addition, mental methods, and multiplication and division facts, including problems in contexts	Recall and use multiplication and division facts for the 3, 4 and 8x multiplication tables Write and calculate mathematical statements for multiplication and division using the multiplication tables that they know, including for two-digit numbers, using mental and progressing to formal written methods Solve problems, including missing number problems, involving multiplication and division, including positive integer scaling problems and correspondence problems in which n objects are connected to m objects	Recall multiplication and division facts for multiplication tables up to 12 × 12 Use place value, known and derived facts to multiply and divide mentally, including: - multiplying by 0 and 1; - dividing by 1; - multiplying together 3 numbers Recognise and use factor pairs and commutativity in mental calculations Multiply two-digit and three-digit numbers by a one-digit number using formal written layout Solve problems involving multiplying and adding, including using the distributive law to multiply two-digit numbers by 1 digit, integer scaling problems and harder correspondence problems such as n objects are connected to m objects	Identify multiples and factors, including finding all factor pairs of a number, and common factors of 2 numbers Know and use the vocabulary of prime numbers, prime factors and composite (non-prime) numbers Establish whether a number up to 100 is prime and recall prime numbers up to 19 Multiply numbers up to 4 digits by a one- or two-digit number using a formal written method, including long multiplication for two digit numbers Multiply and divide numbers mentally, drawing upon known facts Divide numbers up to 4 digits by a one-digit number using the formal written method of short division and interpret remainders appropriately for the context Multiply and divide whole numbers and those involving decimals by 10, 100 and 1,000 Recognise and use square numbers and cube numbers, and the notation for squared (2) and cubed (3) Solve problems involving multiplication and division, including using their knowledge of factors and multiples, squares and cubes Solve problems involving addition, subtraction, multiplication and division and a combination of these, including understanding the meaning of the equals sign Solve problems involving multiplication and division, including scaling by simple fractions and problems involving	Multiply multi-digit numbers up to 4 digits by a two-digit whole number using the formal written method of long multiplication Divide numbers up to 4 digits by a two-digit whole number using the formal written method of long division, and interpret remainders as whole number remainders, fractions, or by rounding, as appropriate for the context Divide numbers up to 4 digits by a two-digit number using the formal written method of short division where appropriate, interpreting remainders according to the context Perform mental calculations, including with mixed operations and large numbers Identify common factors, common multiples and prime numbers Use their knowledge of the order of operations to carry out calculations involving the 4 operations Solve problems involving addition, subtraction, multiplication and division Use estimation to check answers to calculations and determine, in the context of a problem, an appropriate degree of accuracy

Page | 5



Year 1	Year 2	Year 3	Year 4	Year 5	Year 6
		'	Fractions		
Recognise, find and name a haif as 1 of 2 equal parts of an object, shape or quantity Recognise, find and name a quarter as 1 of 4 equal parts of an object, shape or quantity	Recognise, find, name and write fractions 1/3, 1/4, 2/4 and 3/4 of a length, shape, Write simple fractions, for example 1/2 of 6 = 3 and recognise the equivalence of 2/4 and 1/2 set of objects or quantity	Count up and down in tenths; recognise that tenths arise from dividing an object into 10 equal parts and in dividing one- digit numbers or quantities by 10 Recognise, find and write fractions of a discrete set of objects: unit fractions and non-unit fractions with small denominators Recognise and use fractions as numbers: unit fractions and non unit fractions with small denominators Recognise and show, using diagrams, equivalent fractions with small denominators Add and subtract fractions with the same denominator within one whole [for example, 5/7 + 1/7 = 6/7] Compare and order unit fractions, and fractions with the same denominators Solve problems that involve all of the above	Recognise and show, using diagrams, families of common equivalent fractions Count up and down in hundredths; recognise that hundredths arise when dividing an object by 100 and dividing tenths by 10 Solve problems involving increasingly harder fractions to calculate quantities, and fractions to divide quantities, including non-unit fractions where the answer is a whole number Add and subtract fractions with the same denominator Recognise and write decimal equivalents of any number of tenths or hundreds Recognise and write decimal equivalents to 1/4, 1/2, 3/4 Find the effect of dividing a one or two digit number by 10 and 100, identifying the value of the digits in the answer as ones, tenths and hundredths Round decimals with 1 decimal place to the nearest whole number Compare numbers with the same number of decimal places up to 2 decimal places Solve simple measure and money problems involving fractions and decimals to 2 decimal places	Compare and order fractions whose denominators are all multiples of the same number Identify, name and write equivalent fractions of a given fraction, represented visually, including tenths and hundredths Recognise mixed numbers and improper fractions and convert from one form to the other and write mathematical statements > 1 as a mixed number [for example, 2/5 + 4/5 = 6/5 = 11/5] Add and subtract fractions with the same denominator, and denominators that are multiples of the same number Multiply proper fractions and mixed numbers by whole numbers, supported by materials and diagrams Read and write decimal numbers as fractions [for example, 0.71 = 71/100] Recognise and use thousandths and relate them to tenths, hundredths and decimal equivalents Round decimals with 2 decimal places to the nearest whole number and to 1 decimal place Read, write, order and compare numbers with up to 3 decimal places Solve problems involving number up to 3 decimal places Recognise the per cent symbol (%) and understand that per cent relates to 'number of parts per 100', and write percentages as a fraction with denominator 100, and as a decimal fraction Solve problems which require knowing percentage and decimal equivalents of 1/2, 1/4, 1/5, 2/5, 4/5 and those fractions with a denominator of a multiple of 10 or 25	Use common factors to simplify fractions; use common multiples to express fractions in the same denomination Compare and order fractions, including fractions 21 Add and subtract fractions with different denominators and mixed numbers, using the concept of equivalent fractions Multiply simple pairs of proper fractions, writing the answer in its simplest form [for example, 1/4 × 1/2 1/8] Divide proper fractions by whole numbers [for example, 1/3 ÷ 2 = 1/6] Associate a fraction with division and calculate decimal fraction equivalents [for example, 0.375] Fi a simple fraction [for example, 3/8] Identify the value of each digit in numbers given to decimal places and multiply and divide numbers by 10, 100 and 1,000 giving answers up to 3 decimal places Multiply one-digit numbers with up to 2 decimal places Solve problems which require answers to be rounded to specified degrees of accuracy Recall and use equivalences between simple fractions, decimals and percentages, including in different contexts Ration and proportion Solve problems involving the relative sizes of 2 quantities where missing values can be found by using integer multiplication and division facts Solve problems involving the calculation of percentages [for example, of measures and such as 15% of 360] and the use of percentages for comparison Solve problems involving the calculation of percentages [for example, of measures and such as 15% of 360] and the use of percentages for comparison

Page | 6



EYFS	Year 1	Year 2	Year 3	Year 4	Year 5	Year 6
			Measurement			
	Compare, describe and solve practical problems for: -Lengths and heights [for example, long/short, longer/shorter, tall/ short, double/half] -Mass/weight [for example, heavy/ light, heavier than, lighter than] -Capacity and volume [for example, full/empty, more than, less than, half, half full, quarter] -Time [for example, quicker, slower, earlier, later] Measure and begin to record the following: - Lengths and heights - Mass/weight - Capacity and volume - Time (hours, minutes, seconds) Recognise and know the value of different denominations of coins and notes Sequence events in chronological order using language [for example, before and after, next, first, today, yesterday, tomorrow, morning, afternoon and evening] Recognise and use language relating to dates, including days of the week, weeks, months and years Tell the time to the hour and half past the hour and draw the hands on a clock face to show these times	Choose and use appropriate standard units to estimate and measure length/height in any direction (m/cm); mass (kg/g); temperature ("c); capacity (litres/ ml) to the nearest appropriate unit, using rulers, scales, thermometers and measuring vessels Compare and order lengths, mass, volume/capacity and record the results using >, < and = Recognise and use symbols for pounds (£) and pence (p); combine amounts to make a particular value Find different combinations of coins that equal the same amounts of money Solve simple problems in a practical context involving addition and subtraction of money of the same unit, including giving change Compare and sequence intervals of time Tell and write the time to five minutes, including quarter past/to the hour and draw the hands on a clock face to show these times Know the number of minutes in an hour and the number of hours in a day Read scales in divisions of ones, twos, fives and tens Know the value of different coins	Measure, compare, add and subtract: lengths (m/cm/mm); mass (kg/g); volume/capacity (l/ ml) Measure the perimeter of simple 2-D shapes Add and subtract amounts of money to give change, using both £ and p in practical contexts Tell and write the time from an analogue clock, including using roman numerals from i to xii, and 12-hour and 24- hour clocks Estimate and read time with increasing accuracy to the nearest minute; record and compare time in terms of seconds, minutes and hours; use vocabulary such as o'clock, am/pm, morning, afternoon, noon and midnight Know the number of seconds in a minute and the number of days in each month, year and leap year Compare durations of events [for example, to calculate the time taken by particular events or tasks]	Convert between different units of measure [for example, kilometre to metre; hour to minute] Measure and calculate the perimeter of a rectilinear figure (including squares) in centimetres and metres Find the area of rectilinear shapes by counting squares Estimate, compare and calculate different measures, including money in pounds and pence Read, write and convert time between analogue and digital 12- and 24-hour clocks Solve problems involving converting from hours to minutes, minutes to seconds, years to months, weeks to days	Convert between different units of metric measure [for example, kilometre and metre; centimetre and metre; centimetre and millimetre; gram and kilogram; litre and millilitre] Understand and use approximate equivalences between metric units and common imperial units such as inches, pounds and pints Measure and calculate the perimeter of composite rectilinear shapes in centimetres and metres Calculate and compare the area of rectangles (including squares), including using standard units, square centimetres (cm ²) and square metres (m ²), and estimate the area of irregular shapes Estimate volume [for example, using 1 cm ³ blocks to build cuboids (including cubes)] and capacity [for example, using water] Solve problems involving converting between units of time Use all four operations to solve problems involving measure [for example, length, mass, volume, money] using decimal notation, including scaling	Solve problems involving the calculation and conversion of units of measure, using decimal notation up to 3 decimal places where appropriate Use, read, write and convert between standard units, converting measurements of length, mass, volume and time from a smaller unit of measure to a larger unit, and vice versa, using decimal notation to up to 3 decimal places Convert between miles and kilometres Recognise that shapes with the same areas can have different perimeters and vice versa Recognise when it is possible to use formulae for area and volume of shapes Calculate the area of parallelograms and triangles Calculate, estimate and compare volume of cubes and cuboids using standard units, including cubic centimetres (cm ³) and extending to other units [for example, mm ³ and km ³]

Page | 7



EYFS	Year 1	Year 2	Year 3	Year 4	Year 5	Year 6
			Geometry			
	 Recognise and name common 2-D and 3-D shapes, including: 2-D shapes [for example, rectangles (including squares), circles and triangles] 3-D shapes [for example, cuboids (including cubes), pyramids and spheres] Describe position, direction and movement, including whole, half, quarter and three-quarter turns 	Identify and describe the properties of 2-D shapes, including the number of sides, and line symmetry in a vertical line Identify and describe the properties of 3-D shapes, including the number of edges, vertices and faces Identify 2-D shapes on the surface of 3-D shapes, [for example, a circle on a cylinder and a triangle on a pyramid] Compare and sort common 2-D and 3-D shapes and everyday objects Order and arrange combinations of mathematical objects in patterns and sequences Use mathematical vocabulary to describe position, direction and movement, including movement in a straight line and distinguishing between rotation as a turn and in terms of right angles for quarter, half and three-quarter turns (clockwise and anticlockwise)	Draw 2-D shapes and make 3-D shapes using modeling materials Recognise 3-D shapes in different orientations and describe them Recognise angles as a property of shape or a description of a turn Identify right angles, recognise that 2 right angles, recognise that 2 right angles, recognise that 2 right angles make a half- turn, 3 make three-quarters of a turn and 4 a complete turn; identify whether angles are greater than or less than a right angle Identify horizontal and vertical lines and pairs of perpendicular and parallel lines	Compare and classify geometric shapes, including quadrilaterals and triangles, based on their properties and sizes Identify acute and obtuse angles and compare and order angles up to 2 right angles by size Identify lines of symmetry in 2-d shapes presented in different orientations Complete a simple symmetric figure with respect to a specific line of symmetry Describe positions on a 2-D grid as coordinates in the first quadrant Describe movements between positions as translations of a given unit to the left/right and up/down Plot specified points and draw sides to complete a given polygon	Identify 3-D shapes, including cubes and other cuboids, from 2-d representations Know angles are measured in degrees: estimate and compare acute, obtuse and reflex angles Draw given angles, and measure them in degrees (*) Identify: - Angles at a point and 1 whole turn (total 360°) - Angles at a point on a straight line and half a turn (total 180°) - Other multiples of 90° Use the properties of rectangles to deduce related facts and find missing lengths and angles Distinguish between regular and irregular polygons based on reasoning about equal sides and angles Identify, describe and represent the position of a shape following a reflection or translation, using the appropriate language, and know that the shape has not changed	Draw 2-D shapes using given dimensions and angles Recognise, describe and build simple 3-D shapes, including making nets Compare and classify geometric shapes based on their properties and sizes and find unknown angles in any triangles, quadrilaterals, and regular polygons Illustrate and name parts of circles, including radius, diameter and circumference and know that the diameter is twice the radius Recognise angles where they meet at a point, are on a straight line, or are vertically opposite, and find missing angles Describe positions on the full coordinate grid (all 4 quadrants) Draw and translate simple shapes on the coordinate plane, and reflect them in the axes



EYFS	Year 1	Year 2	Year 3	Year 4	Year 5	Year 6
			Statistics			
		Interpret and construct simple pictograms, tally charts, block diagrams and tables Ask and answer simple questions by counting the number of objects in each category and sorting the categories by quantity Ask-and-answer questions about totalling and comparing categorical data	Interpret and present data using bar charts, pictograms and tables Solve one-step and twostep questions [for example 'how many more?' And 'how many fewer?'] Using information presented in scaled bar charts and pictograms and tables	Interpret and present discrete and continuous data using appropriate graphical methods, including bar charts and time graphs Solve comparison, sum and difference problems using information presented in bar charts, pictograms, tables and other graphs	Solve comparison, sum and difference problems using information presented in a line graph Complete, read and interpret information in tables, including timetables	Interpret and construct pie charts and line graphs and use these to solve problems Calculate and interpret the mean as an average

EYFS	Year 1	Year 2	Year 3	Year 4	Year 5	Year 6		
Algebra								
	Solve one-step problems that involve addition and subtraction, using concrete objects and pictorial representations, and missing number problems such as 7 = ? - 9	Solve addition and subtraction problems involving missing numbers	Solve addition and subtraction, multiplication an division problems that involve missing numbers	Solve addition and subtraction, multiplication an division problems that involve missing numbers	Solve addition and subtraction, multiplication an division problems that involve missing numbers	Use simple formulae Generate and describe linear number sequences Express missing number problems algebraically Find pairs of numbers that satisfy an equation with 2 unknowns Enumerate possibilities of combinations of 2 variables		

Page | 9

